

Modern meets traditional design for optimum performance.

The new Modern Double Cut Standard from Gibson Custom combines new thinking and proven design in one beautifully crafted guitar. New features include a first-of-its-kind swept neck heel that allows easy access to all 24 frets, an extra-long neck tenon to maximize sustain, a sleek contoured double-cutaway profile for balance, and the new Apex headstock carve to add strength and sustain. All of this adds up to a bold new Gibson Custom instrument destined to become a player favorite.



Specs

Series Modern Double Cut

Body

Body Style Double Cut Standard

Back Mahogany

Top 2 Piece Maple

Weight relief None

Binding Cream

Neck

Neck Mahogany

Neck profile Medium C-Shape

Nut width 1.687"

Fingerboard Solid Rosewood

Scale length 24.75

Number of frets 24

Nut Corian

Inlay Cellulose Trapezoid

Binding Cream

Binding Style Rolled binding over the frets

Hardware

Bridge ABR-1

Tailpiece Stop Bar

Knobs Black Top Hats
Tuners Grover Kidney

Plating Nickel

Electronics

Neck pickup 57 Classic

Bridge pickup 57 Classic Plus

Controls 1 500K CTS Volume

rols 1 500K CTS Volume Pot, 1 500K CTS Tone Pot, Hand-Wired Harness, Switchcraft Toggle Switch

Finish/Case/Quatity

Finishes available Sterling Fade

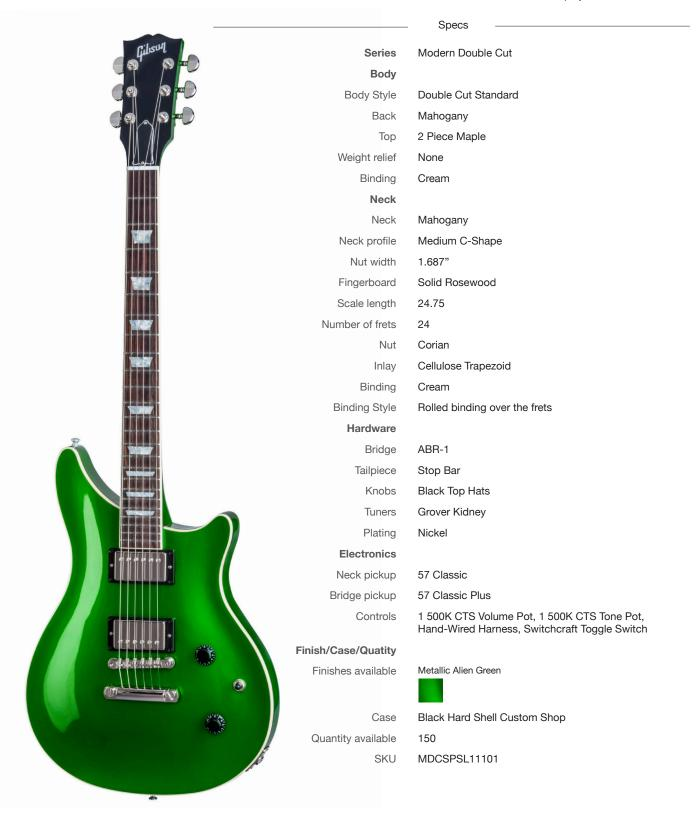
Case Black Hard Shell Custom Shop

Quantity available 150

SKU MDCSPSL11100



Modern meets traditional design for optimum performance.



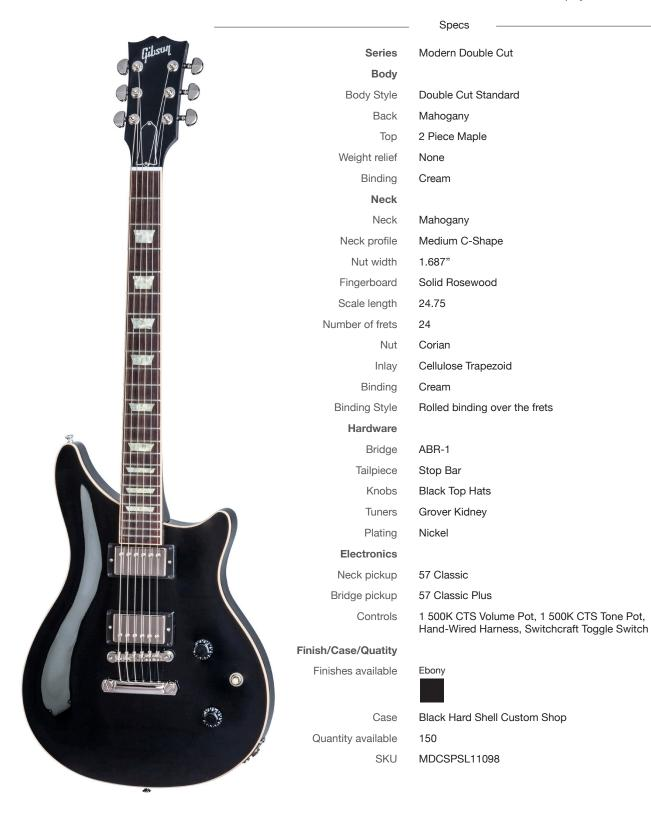


Modern meets traditional design for optimum performance.



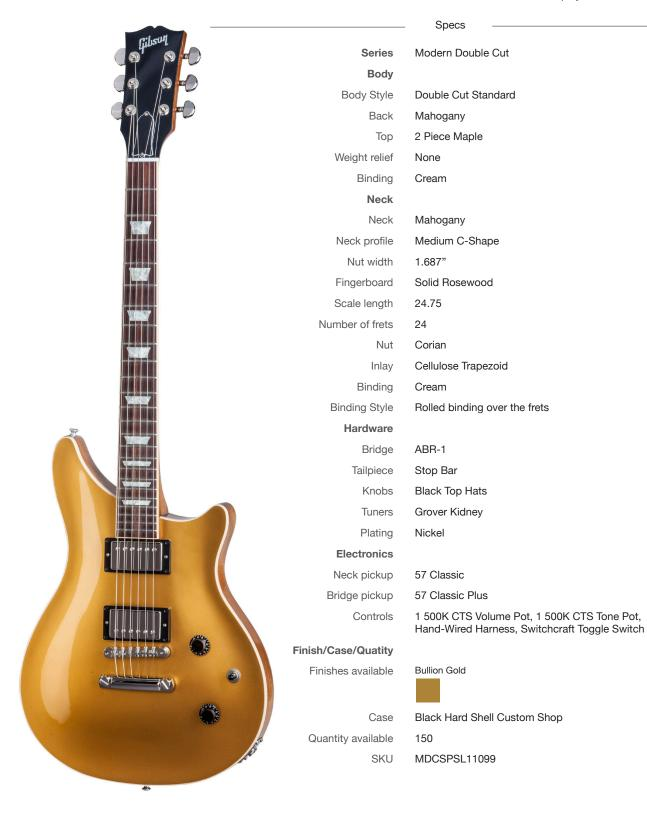


Modern meets traditional design for optimum performance.





Modern meets traditional design for optimum performance.





Modern meets traditional design for optimum performance.

